INSL24UL

24VDC Industrial Slide Gate Operator Section 32 31 00



DATA SHEET

Key Features

Steel Cabinet Weatherproof 14 gauge, NEMA 3R steel cabinet

Battery Backup You

Remote Control Access Security+ 2.0° 3-channel receiver will handle up to 50 remote controls

(unlimited remotes with 811LMX/813LMX)

Internet Connectivity myQ® Facility cloud connection and myQ capability for secure monitoring

and control of gate operator from anywhere*

Monitored Safety Devices 6 inputs (main and expansion board)

Solar-Power Capabilities Ye

Diagnostic Display LED diagnostic display

Wireless Dual-Gate Communication Eliminates expensive conduit costs and unsightly driveway scars

Dual-Gate ControlBi-part delay or synchronized close

Fire Department Compliant Allows gate to auto open upon loss of AC power or battery depletion;

includes manual release

Limit Setting Electronic

Diagnostic Display LED diagnostic display

Programable Auxiliary Relays 2 programmable auxiliary relays accommodate more accessories such

as warning lights/alarms

Unauthorized Access Prevention Can be programmed with anti-tailgate or quick close capabilities

Homelink® Capability Version 4 or higher

Specifications

Operator Speed 0.5 ft./sec. to 1 ft./sec

Power 120/240VAC single phase, optional 3 phase kit for 208/230/460VAC

and 575VAC

Accessory Power 24VDC 1 A max. ouput; switched and unswitched power

Operator Weight129 lbs.Warranty5 years

Temperature Specification Without heater -4°F (-20°C) to 140°F (60°C);

with optional heater: -40° F(-40°C) to 140°F (60°C)

UL Usage Classification II, III, IV

Construction

Motor 24VDC brushless motor with soft start/stop

Operator Duty Rating Continuous-duty

Chassis/Frame Constructed with 1/4 in. powder coated steel for rust prevention

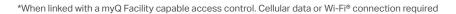
Gear Reduction Direct drive 40:1 gear ratio

Cover/Cabinet Powder-coated, 14 gauge steel cabinet, oil tight, weatherproof

NEMA 3R lockable cabine

Chain #4

Recommended CapacitiesRated for gates up to 70 ft. in length and weighing up to 2200 lbs.





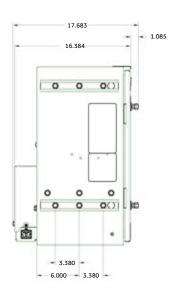
INSL24UL

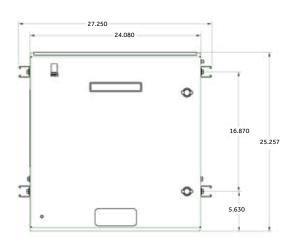
24VDC Heavy-Duty Industrial Slide Gate Operator Section 32 31 00

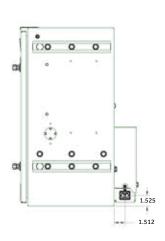


DATA SHEET

Dimensions






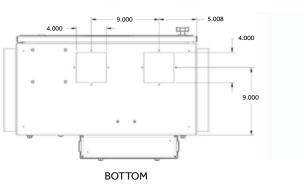


RIGHT

LEFT



FRONT

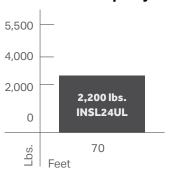


Capacity

Battery Backup Operation

Battery	Cycles	Standby Time
7Ah	55	105 Days
33Ah	170	180 Days

Recommended Capacity







Lift Master.